The Regional Municipality of York

Committee of the Whole Transportation Services March 4, 2021

Report of the Commissioner of Finance

2021 to 2022 Budget - Transportation Services

1. Recommendations

- 1. Committee of the Whole recommend the budget as submitted for Transportation Services as follows:
 - a. The 2021 operating budget and the 2022 operating outlook, as summarized in Attachment 1.
 - b. The 2021 capital expenditures and the 2021 Capital Spending Authority, as summarized in Attachment 2.
- 2. The recommended budget be consolidated by the Commissioner of Finance and Regional Treasurer for consideration by Council on March 25, 2021.

2. Summary

This report provides a summary of the 2021 to 2022 Operating and Capital Budget for Transportation Services for consideration by Committee. Details of the budget can be found on page 69 of the 2021 to 2022 Budget Book.

Key Points:

- The proposed 2021 budget meets the needs of York Region's travellers, including essential workers, and maintains efficiency measures required to offset ongoing reduced transit ridership, while the consistent Capital Program plans for and builds the resilient networks required for the future
- The 2021 proposed gross operating expenditures for Transportation Services are \$488.1 million, which is 18.9% of total Regional operating expenditures
- The proposed net operating budget is \$370.6 million, or 29.9% of the Region's net expenditures after non-tax revenues of \$117.6 million
- The proposed capital budget is \$354.9 million in 2021, or 46.5% of the proposed Regional capital budget, and proposed Capital Spending Authority is \$874.5 million

3. Background

Transportation Services builds, operates and maintains York Region's transportation network, offering travellers a range of options that include public transit and active transportation.

On December 19, 2019, Council endorsed an operating outlook for 2021-2022

As part of the <u>2020-2022 Budget</u>, Council endorsed an outlook for the overall Regional operating budget for 2021 to 2022. This outlook reflected budget amounts for Regional departments and key service areas.

The budget timeline was adjusted due to uncertainties related to COVID-19

The 2021 Budget Direction report, approved by Council on May 14, 2020, indicated that the budget be tabled in February 2021 and reviewed at the Committee of the Whole meetings in March, with final 2021 budget approval by Council scheduled for March 25, 2021.

In a typical non-election year, the budget is tabled with Council in November and approved in December. The later tabling and approval date helped address the high level of uncertainty and limited information on implications of COVID-19 as well as assumptions around senior government funding.

The budget was tabled with Council on February 25, 2021

The proposed 2021 to 2022 Operating and Capital Budget was tabled with Council on February 25, 2021. It was received and referred to the March meetings of Committee of the Whole for consideration and recommendation.

The proposed multi-year operating budget includes an outlook for 2022

The operating budget includes the proposed 2021 budget and an outlook for 2022. The outlook will be reviewed through the 2022 budget process. Each year, Council will consider the proposed budget for the upcoming year and the outlook for the remaining years of Council's term.

For the 2021 to 2022 budget, Council is asked to approve the 2021 proposed operating budget and endorse the 2022 outlook.

Multi-year commitments for capital projects are proposed as part of the budget process

Many capital projects span several years of planning, design and construction, requiring multi-year spending authority.

Capital Spending Authority is requested for projects with contractual and other clear or certain multi-year commitments. As in previous years, Council is asked to approve proposed capital expenditures and funding for 2021 and the multi-year Capital Spending Authority.

4. Analysis

OPERATING BUDGET

Approval of 2021 gross expenditures of \$488.1 million and net expenditures of \$370.6 million is requested

The budget includes gross operating expenditures, or total budget, and net expenditures, which correspond to the portion of the budget paid by the tax levy. Non-tax revenues fund the difference. For Transportation Services, non-tax revenues come from transit fares, development charges, reserves, fees and charges, provincial gas tax transfers, and third-party recoveries.

The 2021 proposed gross operating expenditures for Transportation Services are \$488.1 million, or 18.9% of total Regional expenditures. The proposed 2021 net expenditures of \$370.6 million are 29.9% of the total. The tax levy funds 75.9% of Transportation Services' 2021 gross expenditures, as shown in Figure 1 below.

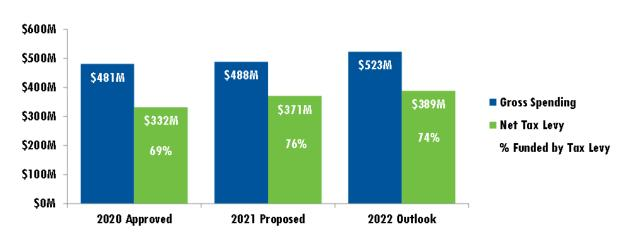


Figure 1 2021 to 2022 Gross and Net Operating Expenditures

Impacts of COVID-19 and mitigation strategies are reflected in the proposed operating budget

The COVID-19 pandemic had major impacts on York Region in 2020, and many of these are expected to continue in 2021 and to some extent in 2022. Significant pressures to Transportation Services include the following:

- Lower transit ridership during the pandemic, contributing to reduced fare revenues. Ridership in 2021 and 2022 is budgeted to be 40% and 50% respectively of 2019 levels. The 2022 ridership assumption will be revisited based on actual 2021 experience.
- Additional costs for enhanced cleaning of transit vehicles and facilities and personal protective equipment for staff and transit users.

These pressures are partially offset through transit service adjustments and departmental savings. In addition, transportation pressures are being addressed through adjustments in the Financial Initiatives section of the Region's budget, including offsets through the Pandemic Management Reserve and \$7.2 million of Phase 2 Safe Restart Funding for transit. The Department will continue seeking funding from other levels of government to offset these pressures.

Transportation Services' proposed 2021 operating budget is higher than the previously endorsed outlook

As illustrated in Figure 2 below, Transportation Services' proposed 2021 net budget is \$21.9 million higher than the endorsed outlook. The 2022 outlook is also higher than the outlook endorsed as part of the 2020 to 2022 Budget by \$20.6 million in 2022.

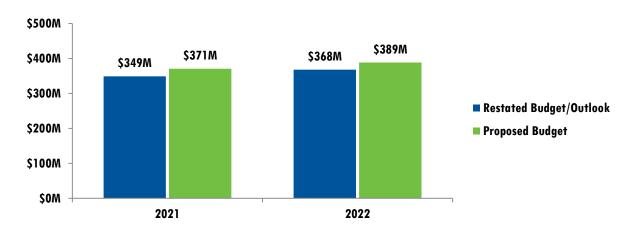


Figure 2 2021 to 2022 Proposed Net Budget Compared to Outlook

The department's proposed 2021-2022 net budget is above the outlook owing largely to the expected continuing impacts of COVID-19, including reduced ridership and higher expenses for personal protective equipment, cleaning and disinfecting.

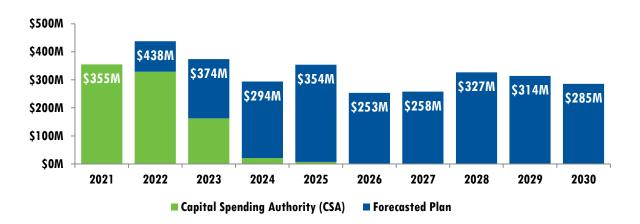
CAPITAL BUDGET

Approval of 2021 capital expenditures of \$354.9 million and Capital Spending Authority of \$874.5 million is requested

Transportation Services' capital budget enables infrastructure projects in support of growth, such as road widenings and intersection improvements, and renewal of buses and related facilities, including preservation of pavement, bridges and culverts.

The proposed Capital Spending Authority for Transportation Services is \$874.5 million as shown below in Figure 3, or 29.2% of the total Capital Spending Authority.

Figure 3 Ten-Year Capital Plan and Capital Spending Authority (CSA)



Attachment 2 summarizes the Capital Spending Authority by program and shows the associated funding sources for Transportation Services. Details on individual projects are available in the 2021 to 2022 Budget Book starting on page 229.

The proposed budget supports the 2019 to 2023 Strategic Plan

The budget for Transportation Services supports the Economic Vitality, Good Government, and Sustainable Environment community result areas of the 2019 to 2023 Strategic Plan. More information is provided in the 2021 to 2022 Budget Book.

5. Financial

The proposed 2021 net operating budget for Transportation Services totals \$370.6 million, as summarized in Attachment 1.

The proposed 2021 capital budget of \$354.9 million and 2021 Capital Spending Authority with an associated multi-year commitment of \$874.5 million are summarized in Attachment 2. Expenditures not identified as part of Capital Spending Authority and contained within the Ten-Year Capital Plan are provided in the Budget Book for planning purposes and may be brought forward for formal approval in subsequent budget years.

6. Local Impact

The Region's budget supports a wide range of public services that support and benefit residents and local economies. The Region works with its local municipal partners to develop many Regional programs and services. Local needs and impacts are an important consideration in delivering effective and efficient services for a growing population.

COVID-19 had a significant impact on transit in 2020 with historically low transit ridership levels. York Regional Transit has and will continue to respond to the effects of reduced ridership by adjusting service levels, replacing some conventional services with the lower cost Mobility On-Request service, and potentially, discontinuing routes that have historically had low ridership.

7. Conclusion

This report sets out the proposed 2021 operating and capital budgets and the 2022 outlook for Transportation Services. To facilitate completion of the budget process, it is recommended that the Committee's recommendations be forwarded to Council for consideration on March 25, 2021.

For more information on this report, please contact Kelly Strueby, Director, Office of the Budget at 1-877-464-9675 ext. 71611. Accessible formats or communication supports are available upon request.

Recommended by:

Laura Mirabella, FCPA, FCA Commissioner of Finance and Regional Treasurer

Laura Mirabella

Paul Jankowski Commissioner of Transportation Services

Approved for Submission:

Bruce Macgregor Chief Administrative Officer

February 19, 2021 Attachments (2) 12431807