York Region Employment and Industry Report 2018

Jelena Baker Planner, Long Range Planning Corporate Services Department March 20, 2019



PRESENTATION OUTLINE

- Employment Survey Overview
- National and Provincial Overview
- York Region Employment Analysis
 - Total Employment
 - Key Sectors
- Employment Areas
- Recommendation and Next Steps



2018 EMPLOYMENT SINDUSTRY REPORT A detailed overview of industry and employment trends in York Region

EMPLOYMENT SURVEY DATA IS A VALUABLE RESOURCE



Employment forecasts



Base data for infrastructure requirements



Development charges studies



Monitor Official Plan and Growth Plan targets



Local and Regional business directories

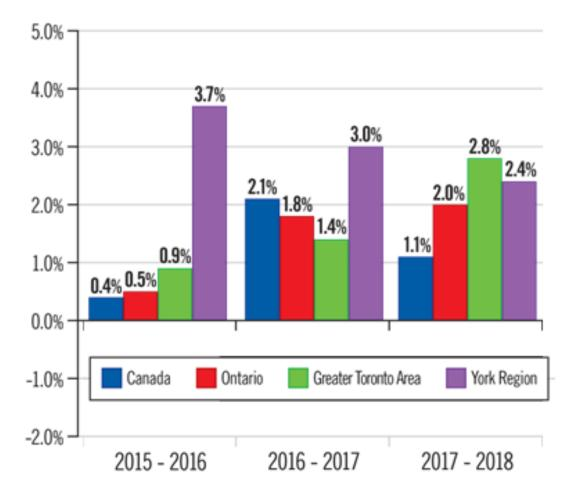


Supports Economic Development initiatives

2018 Employment Survey Results

YORK REGION CONTRIBUTES SIGNIFICANTLY TO ONTARIO'S ECONOMIC GROWTH

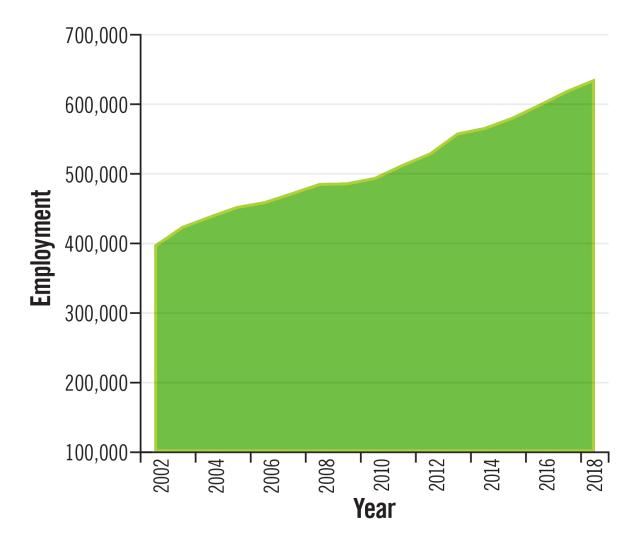
• 636,630 jobs as of mid-year 2018



York Region employment growth outpaced national and provincial labour force growth

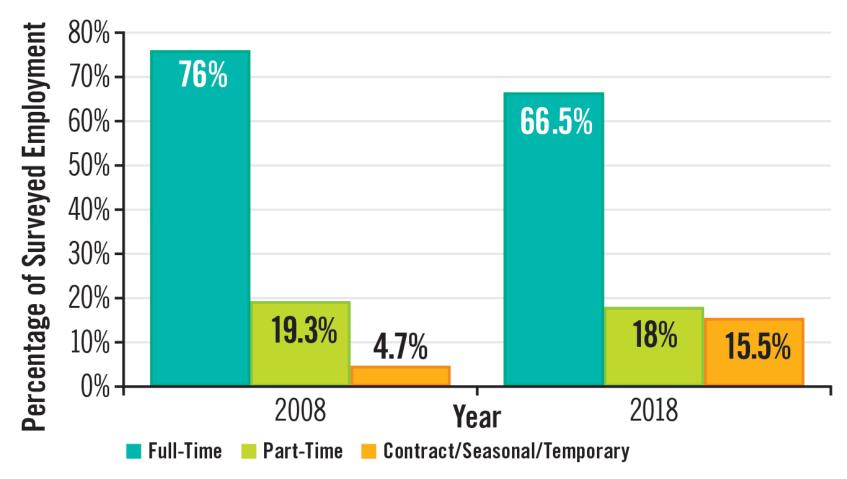
ANNUAL EMPLOYMENT GROWTH CONTINUES TO BE STRONG

York Region Estimated Total Employment Growth, 2002-2018



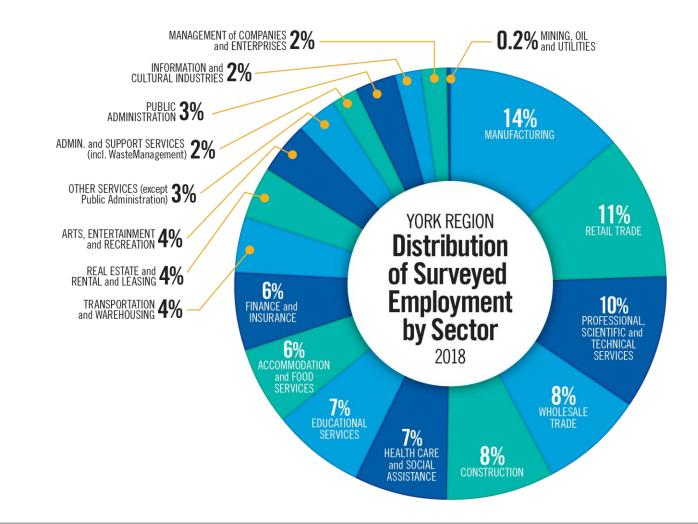
FULL TIME EMPLOYMENT CONTINUES TO GROW

York Region Surveyed Employment by Type, 2008 and 2018



Growth in contract/ seasonal/ temporary employment is a global trend

YORK REGION HAS A DIVERSE AND RESILIENT ECONOMY



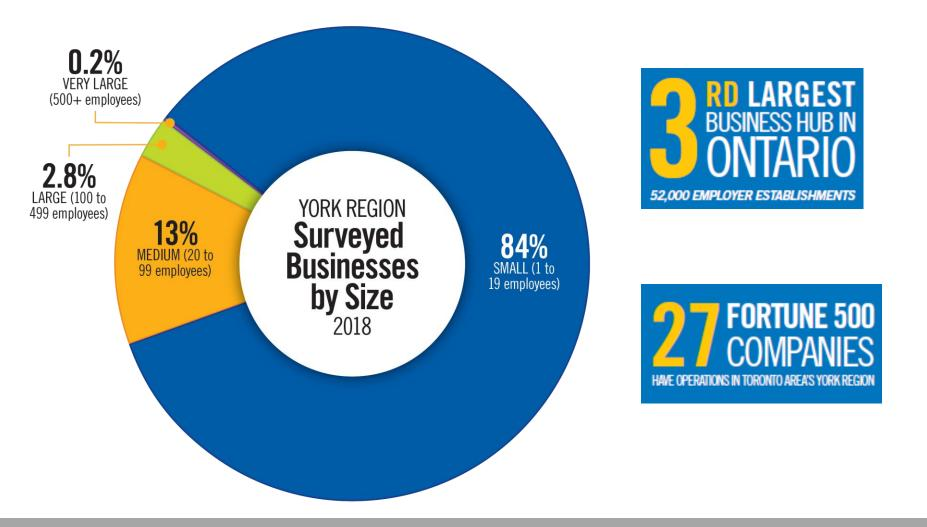
Diversity of employment sectors means the Region is well positioned to withstand sector-specific economic shifts

KNOWLEDGE-BASED SECTORS ARE PRIMARY DRIVERS OF JOB GROWTH

2008-2018 Surveyed Employment Growth by Sector

Public Administration Other Services (except Public Admin.) Accommodation & Food Services Arts, Entertainment & Recreation Health Care & Social Assistance **Educational Services** Services Admin. & Support Services (incl. Waste Mgmt.) Producing Mgmt. of Companies & Enterprises Sectors Professional, Scientific & Technical Services Real Estate & Rental & Leasing Finance & Insurance Information & Cultural Industries **Transportation & Warehousing** Retail Trade Wholesale Trade Goods Manufacturing Producing Construction Sectors Mining & Oil & Utilities -2,500 2,500 7,500 12,500 17,500 22,500

SMALL BUSINESSES PLAY AN IMPORTANT ROLE IN THE REGION



Small businesses help stimulate economic growth and contribute innovation to local communities

YORK REGION BUSINESSES PLAY A ROLE ON THE GLOBAL STAGE

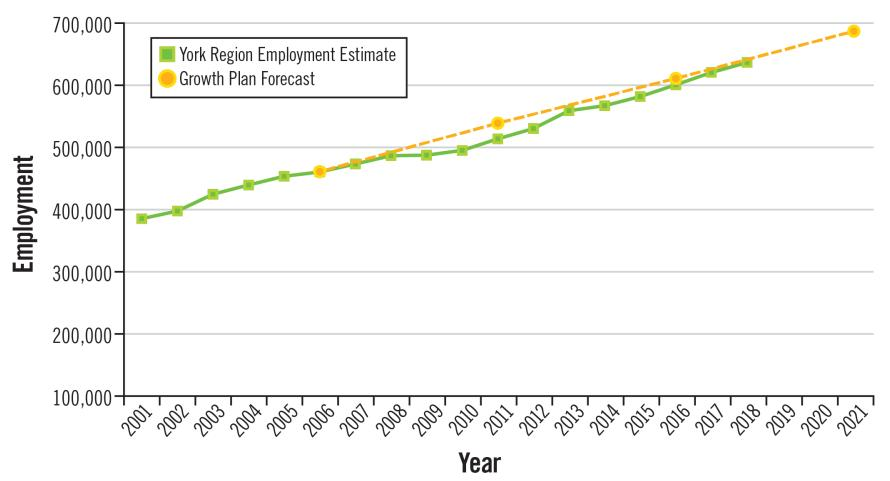


Source: York Region, Planning and Economic Development, 2017.

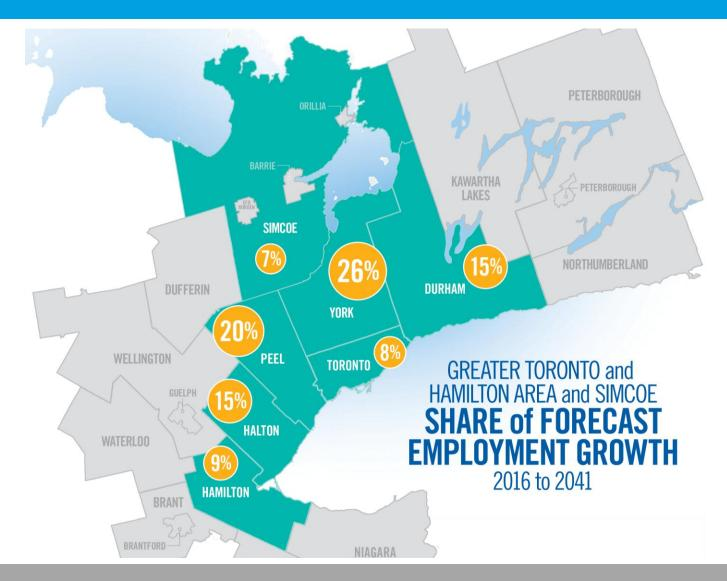
2,000+ businesses in York Region generate \$19 billion in exports 11

EMPLOYMENT GROWTH IS ON TRACK TO MEET GROWTH PLAN FORECAST

York Region Total Employment Estimate 2001-2018 and Growth Plan Forecast



YORK REGION HAS THE LARGEST SHARE OF FORECASTED GROWTH



York Region is expected to reach a total of 900,000 jobs by 2041

YORK REGION IS INVESTING TO SUPPORT EMPLOYMENT GROWTH

- Business attraction and retention in centres and corridors
- Critical investment in water and wastewater, regional road and rapid transit infrastructure
- Protecting and expanding employment areas for competitive and diverse employment market
- Development of complete communities
- Supporting the new York University campus







Conclusions and Next Steps

KEY CONCLUSIONS

- York Region's economy continues to create strong annual job growth
- York Region is on track to meet or exceed the Growth Plan's 2041 employment forecast
- Over 122,500 knowledge-based and service-oriented jobs have been added to the Region's employment base since 2008
- Employment lands continue to deliver more than half of the Region's jobs, and their protection is vital to our continued economic success

NEXT STEPS

- Continue to work with local municipal partners
- Next Employment Survey to commence in May 2019
- Employment Survey data will inform Municipal Comprehensive Review
 - Employment Areas Conversion Criteria
 - Planning for Employment Report
 - Economic Development Action Plan

THANK YOU

For more information Paul Bottomley paul.bottomely@york.ca ext. 71530

